# JX 2-120 T10 NT20 🕢



Electric - Qmax 44 m<sup>3</sup>/h - 733 l/min (193 USgpm) - Hmax 20 m (65 ft) Code on request



**Product Data** Suction port Threaded - 2" ISO 228 (BSP) Delivery port Threaded - 2" ISO 228 (BSP) Qmax 44 m<sup>3</sup>/h - 733 l/min (193 USgpm) Hmax 20 m (65 ft) Solids handling 25 mm (1") Motor power 2,2 kW - 3 HP Motor type **IEC** standard **Cast iron frame** Motor brand CEMP Weight 75 kg (165 lb)

Indicative picture of the product

# Close-coupled self-priming centrifugal pump with electric motor

## Characteristics

The J series self-priming centrifugal pumps are used in applications where a rapid priming capacity is required from demanding suction heights combined with the ability to transfer and manage polluted fluids, dirty and abrasives with suspended large diameter solids. The system is based on an inspectable pump casing which also acts as a water tank allowing a first quick priming without auxiliary systems, simplifying management of the system and reducing the time for maintenance. Within the physically permitted suction height limits, J pumps are a more comfortable and reliable solution than submersible pumps and vertical submersed impeller pumps. JX pumps include a thermocouple for back-sealing quench fluid temperature measurement. The pumping units in accordance with Directive 2014/34 / EU, have the following identification marking:

( E (Ex) II 2/2 G Ex IIB T5...T3 Gb X

## Applications

#### Industry:

clean, dirty, sandy, muddy, neutral, alkaline, acidic liquids; low viscous petroleum products, solvents even if dirty; milk of lime, caustic soda; washing, cooling, recirculation, smoke scrubbing.

#### Treatment:

pumping polluted corrosive wastewater containing sand, mud or solids in suspension; dosing neutralizing liquids; pumping out settled sludge.

## **Benefits**

1) Rapid self-priming Without foot valve up to a height of 7.5 m (24.5 ft)

**2) High resistance** To abrasive liquids which are turbid and sandy

3) Semi-open impeller High thickness casting impact resistant

#### 4) Wear plate

Easily replaceable cast iron wear plate, front to the impeller

#### 5) Easy maintenance

Removable front cover for direct access to the impeller

#### Naval:

loading and unloading; bilge pumping; washing, firefighting, stripping, sanitary duty and circulation.

#### Agriculture:

surface irrigation; liquid manure oxygenation; transfer and spraying liquid manure or fertilizers; distribution of liquid animal feed; transfer of wine must; washing.

Varisco S.r.I. has certified its Quality, Environment and Safety Management System in accordance with the requirements of the international standard ISO 9001-14001-45001, recognized by the Lloyd Register.

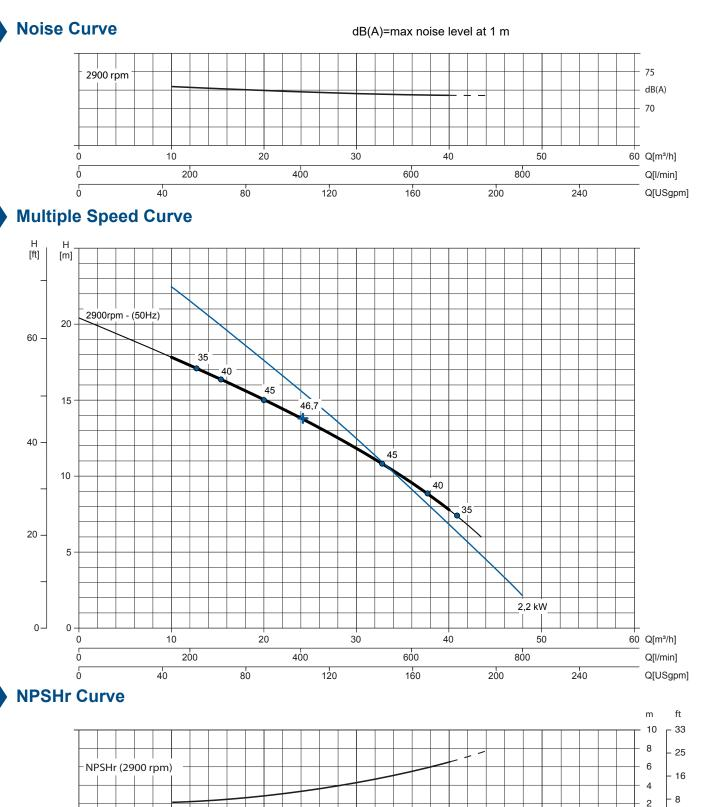
Data sheet: code on request © Varisco S.r.l. 2021

JX 2-120 T10 NT20 🖉

**PERFORMANCE CURVES** 



Test according to UNI EN ISO 9906 standard - level 2B Test liquid: clean water, density 1.000 kg/m<sup>3</sup> Spherical solids handling: D.25 mm (1") Priming time (2,900 rpm): **26s from 1,5 m (5 ft)** Installed power: **2,2 kW - 3 HP (2900 rpm)** 



30

40

600

160

50

240

800

200

40

10

200

0

б

ò

20

80

400

120

## www.varisco.it

0 L0

60 Q[m3/h]

Q[l/min]

Q[USgpm]

# JX 2-120 T10 NT20 🐼



**TECHNICAL DATA** 

## Pump

i unp	
Pump model	J2-120
Qmax [2,900 rpm]	44 m³/h - 733 l/min (193 USgpm)
Hmax [2,900 rpm]	20 m (65 ft)
Suction port	Threaded - 2" ISO 228 (BSP)
Delivery port	Threaded - 2" ISO 228 (BSP)
Impeller type	Semi-open, 3 vanes
Solids handling	25 mm (1")
Casing	EN 1561 EN-GJL-200 cast iron + QPQ
Impeller	EN 1561 EN-GJL-200 cast iron + QPQ
Wear plate	EN 1561 EN-GJL-200 cast iron + QPQ
Non-return valve	Check-valve, NBR
Shaft	C45E EN 10083-2 steel
Mechanical seal	Silicon carbide / Silicon carbide
Elastomers	NBR
Lubrification	Liquid
Thermocouple	"J" type - Temperature range from 0° up to 300°C
Oiler	Glass - Capacity 140 cc

QPQ: type of nitrocarburizing case hardening that increases corrosion resistance, made in three steps; nitrocarburize+oxidize, polish, and post-oxidize

#### Motor

Mains supply (Three-phase)	220 VD/380 VY	230 VD/400 VY	240 VD/415 VY	
	± 5%	± 5%	± 5%	
Frequency (Nominal speed)		50 Hz ± 2% / 2,900 rpm		
Absorbed current	4,44 A (Y)	4,33 A (Y)	4,22 A (Y)	
Starting Current Is/In	7.8	8.45	8.95	
Efficiency (100%)	86,1% (IE3)	86,2% (IE3)	86,2% (IE3)	
Model		CEMP		
Standards		IEC 60034-1		
Construction	cast iron, TEFC			
Mounting arrangement	IM 2101 B34			
No. poles	2			
Rated power	2,2 kW - 3 HP			
Degree of protection	Ex-db IIB T4 Gb / IP55			
Markings		CE		
Insulation class/Temperature		F/80°K		
Duty type		Continuous - S1		
Temperature sensors		PTC, available as option		

#### Arrangement

Model	Close-coupled N
Dimensions	190 x 596 x 291 mm (7.5 x 23.5 x 11.5")
Coating	Polyurethane enamel, average thickness of 100 µm
Color	RAL 5010 blue (standard)
Features	Close-coupled with rigid coupling "N"
Height connection	0,2 m (0.7 ft)

## Optionals

Flanged ports DN50 PN16 EN1092-2 Type B	
Flanged ports 2" ANSI B16.1 Class 125 R.F.	

# Weight

Net weight

75 kg (165 lb)

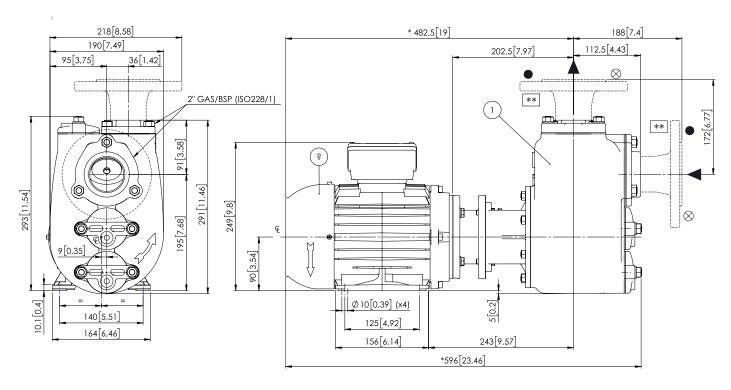
cod. 10042783 cod. 10042818

# JX 2-120 T10 NT20 🐼

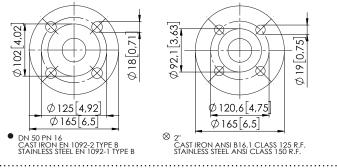


DIMENSIONS

mm [in]



FLANGIATURA SU RICHIESTA / FLANGES ON REQUEST



# PACKAGING DIMENSIONS

## Dimensions

JX 2-120 T10 NT20 (L x W x H mm) Gross weight (pump + packing)

